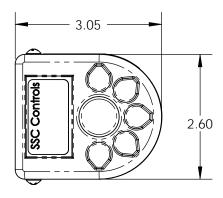
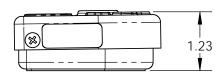
THE INFORMATION CONTAINED IN THIS DRAWING IS THE SOLE PROPERTY OF THE SSC CONTROLS COMPANY AND IS NOT TO BE USED, REPRODUCED, OR DISCLOSED WITHOUT THE EXPRESS WRITTEN PERMISSION OF THE SSC CONTROLS COMPANY.



MODELS B800 AND B900 (HAVE TRACTION PAD)





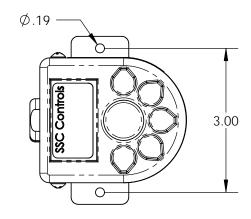


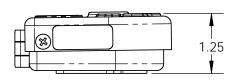
WEIGHT: 0.5 POUNDS NEMA/CSA/UL ENCLOSURE TYPE 1

NOTE: DIMENSIONS ARE FOR REFERENCE ONLY.



MODELS B850 AND B950 (HAVE 2-HOLE MOUNTING BRACKET)







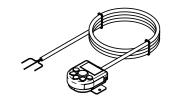
B800-1501 FINAL ASSEMBLY



B800-1502 FINAL ASSEMBLY



B850-1501 FINAL ASSEMBLY



B850-1502 FINAL ASSEMBLY

The SSC Controls Company

8909 EAST AVENUE MENTOR, OHIO, USA 44060

UNLESS OTHERWISE SPECIFIED,
DIMENSIONS ARE IN INCHES
AND TOLERANCES ARE AS FOLLOWS:

FOR 2 DECIMAL PLACES: ± .02 FOR 3 DECIMAL PLACES: ± .002 FOR ANGLES: ± .5 OF A DEGREE

	DRAWING INFORMATION	DRAW	
	DRAWN BY: N/A		
:	CHECKED BY: N/A	DRAW	
	DATE: 3/25/14		
	SCALE: 1:2		

B-SERIES EXTERIOR DIMENSIONS

RAWING NUMBER:

N/A